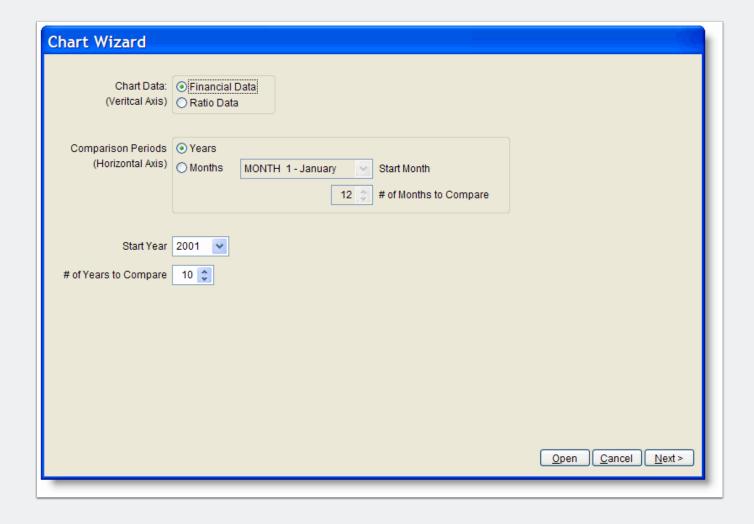
Ratios Plus - Charts

Chart Wizard Page 1

The chart wizard can help create useful charts for your clients. Displayed below is the first screen of the wizard. Here you can choose the chart data, comparison periods, start year, and number of years to compare.

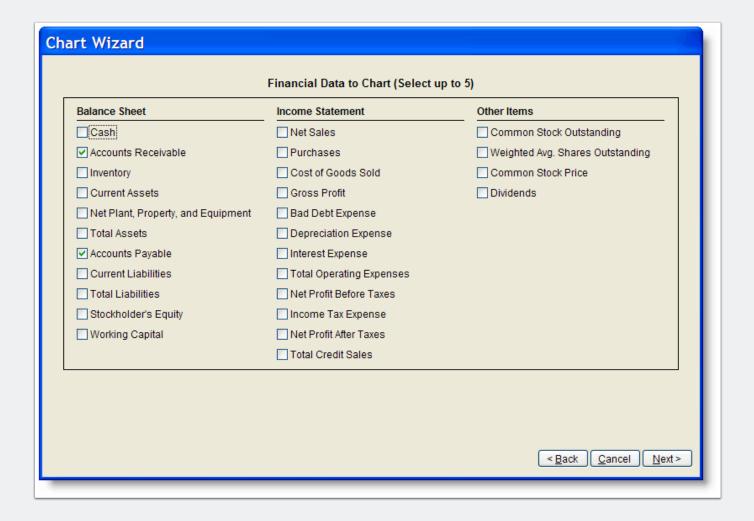


RATIOS PLUS - CHARTS

Ratios Plus - Charts

Chart Wizard Page 2

Screen 2 of the wizard allows you to choose the ratios or fields to plot on your chart.

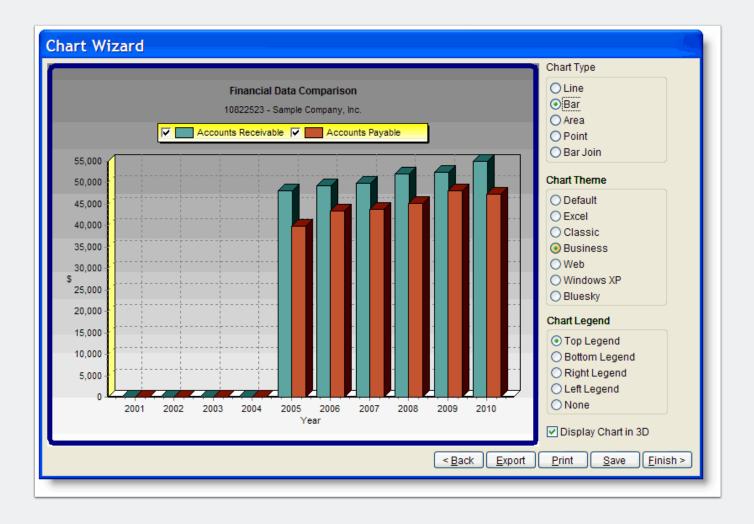


Ratios Plus - Charts 2

Ratios Plus - Charts

Chart Wizard Page 3

Screen 3 displays the chart and allows you to select from various formats. Once the chart is designed, you can export or print the chart for future use.



RATIOS PLUS - CHARTS